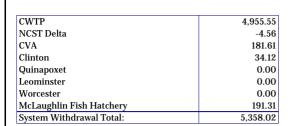


# Water Watch for January 2020

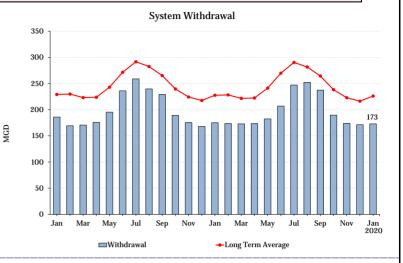
#### Withdrawal



#### CWTP + NCST Delta + CVA + Clinton + Quinapoxet + Leominster + Worcester + McLaughlin Fish Hatchery



January's 2020 Withdrawal:172.84 MGDDeparture from last year:-2.34 MGDJanuary's 36 year Average:226.00 MGDYear to Date Average:172.84 MGDLast 12 Month's Average:196.08 MGD



#### **Yield**

System Withdrawal + Quabbin Change + Swift River Release + Wachusett Change + Nashua River Release + Seepage + Wachusett Aqueduct - Pine Hill Overflow

System Withdrawal	5,358.02
Quabbin Change	5,850.00
Swift River Release	994.75
Wachusett Change	-1,047.09
Nashua River Release	1,750.84
Seepage	27.90
Wachusett Aqueduct	0.00
* Maintenance Flow *	122.10
Cosgrove Aqueduct Drain	0.00
Pine Hill Overflow	0.00
Total:	13,056.53

 January's 2020 Yield:
 421.18 MGD

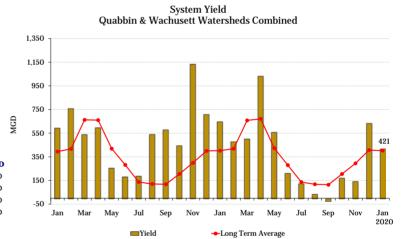
 Departure from Last Year:
 -227.76 MGD

 January's 36 year Average:
 402.40 MGD

 Year to Date Average:
 421.18 MGD

 Last 12 Month's Average:
 360.08 MGD

 Yield as a % of January's 36 year Average:
 104.7%



## **Precipitation**



### **Change in Reservoir Storage**

	Quabbin Reservoir			Wachusett Reservoir		
Date	Elevation	Volume	% Capacity	Elevation	Volume	% Capacity
02/01/20	526.54	385,650	93.5%	390.55	59,882	91.1%
01/01/20	525.76	379,800	92.1%	391.36	60,929	92.7%
Difference	0.78	5,850	1.4%	-0.81	(1,047)	-1.6%